

800.562.5515 • SalalCU.org

Enroll in Digital Banking - Desktop

If you have yet to set up Mobile or Online Banking, follow the steps below to activate and access your account through our website. If you run into issues or have forgotten your member number, call us at 800.562.5515 or 206.298.9394.

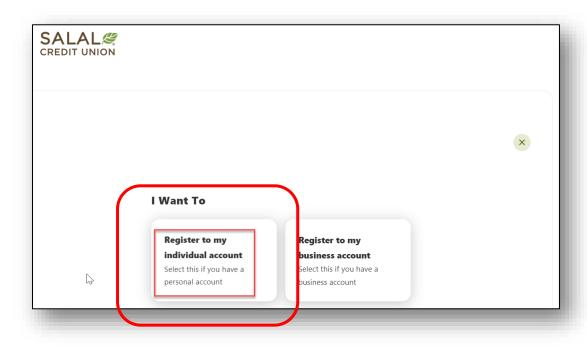
Enroll in Online Banking

Go to our homepage at **SalalCU.org** and find the Online Banking login box on the upper right. Click **Enroll in Online/Mobile Banking**.



Choose Account Type

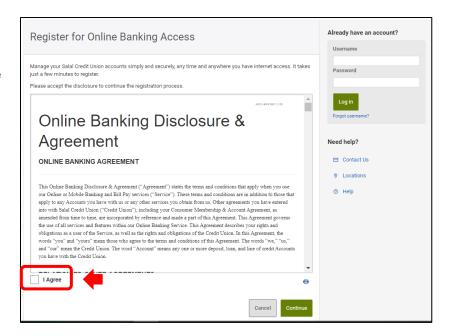
Click on Register to My Individual Account.



Enroll in Mobile & Online Banking

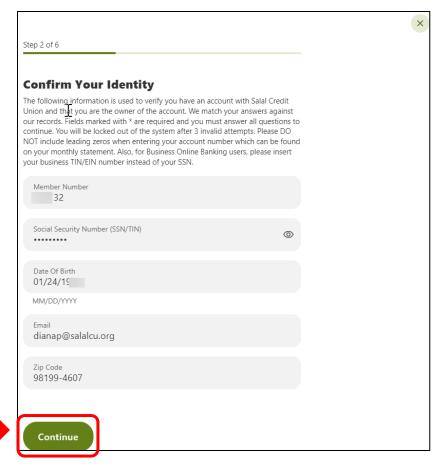
Accept Disclosure

Read our Online Banking Disclosure & Agreement. When you're ready, check the I Agree box and click the green Continue button.



Enter Identifying Information

Enter your information to confirm your identity. This information must match what Salal currently has on file for you. Once completed, click the green **Continue** button.

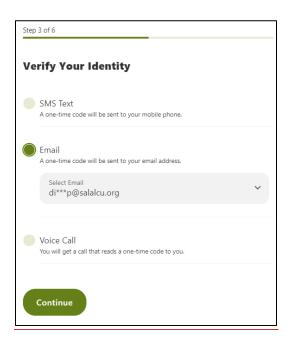


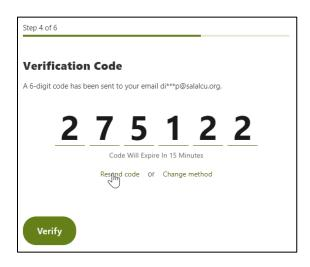
AN STATE OF THE REPORT OF THE WAR TO THE WAR

Enroll in Mobile & Online Banking

Verify Your Identity

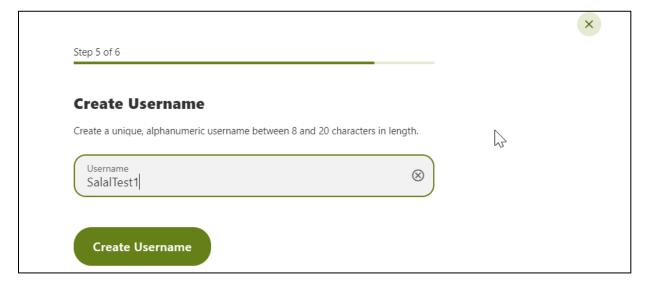
Select the method you want to receive your one-time passcode to verify your identity and click continue. The code will go to the phone or email we have on file for you. Once the code is received input it on the next page and click **Verify**.





Create Username

Enter a unique username in the text box, it must be alphanumeric between 8 to 20 characters in length and then click the **Create Username** button.



1872 THE RESELLECT INCIDENT IS SECURING A CONTRACT OF RESELLECT INTRODUCED IN SECURIOR SECURIOR AND LITTLE BRIDGING IS THE RESELLECT.

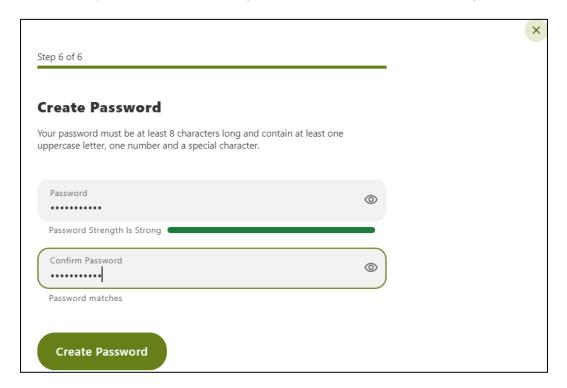
Enroll in Mobile & Online Banking

Create Password

Next, you will create a new password. Your new password must be at least eight (8) characters in length and contain at least:

- One lowercase letter
- One uppercase letter
- One number
- One special character

Note: Your password cannot contain your member number or Social Security number.



Explore Your Online Banking Features

Now that you've completed your enrollment in Mobile and Online Banking you can manage your money from anywhere. Take some time to finish filling out your profile info, view your accounts and balances, customize your account settings, or explore the many features that we offer through your new Mobile and Online Banking account.

Need Help? Give Us a Call

If you have questions or need further assistance, feel free to call our Virtual Branch at **800.562.5515** or **206.298.9394**.

אינע און אינע אווער און און אינער אווער און אינער אווער אווער אווער אווער אינער אינער אווער אווער אווער אינער אייער אינער אי